

ECONOMIC SIGNIFICANCE OF RECREATIONAL BOATING IN

NEW YORK

nmma.org



TOTAL ANNUAL ECONOMIC IMPACT OF RECREATIONAL BOATING:

\$572.1_{MILLION}

CONGRESSIONAL DISTRICT 1

Number of Recreational Boats*

37,627

Recreational Boating Industry Businesses

251

Total Jobs

4,617

Annual Recreational Boating-Related Spending

\$238.8 MILLION

RECREATIONAL BOATS IN NY-1

TOTAL BOATS*	> 37,627
REGISTERED BOATS	37,627
Power boats	32,005
PWCs	3,693
Sailboats	1,861
Other Boats	68
HOUSEHOLDS PER BOAT	6.6

POWER BOATS 85%







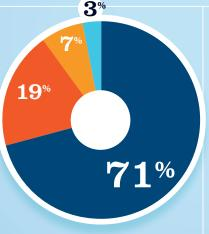


* Total boats are registered boats as reported by states to the USCG.

RECREATIONAL BOATING CREATES JOBS IN NY-1

TOTAL BOATING JOBS	1,461
Boat Building	45
Motor / Engine Mfgr.	-
Accessory / Supplies Mfgr.	93
Dealers / Wholesalers	282
Boat Services	1,041





■ BOAT BUILDING ■ MOTOR/ENG. MFGR. †

DLRS/WHOLESALERSBOAT SERVICES

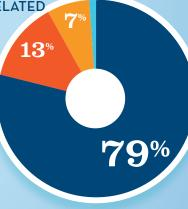
† 0%

ACC./SUPPLIES MFGR.

RECREATIONAL BOATING-RELATED BUSINESSES IN NY-1

OTAL BUSINESSES	251
Boat Building	3
Motor / Engine Mfgr.	-
Accessory / Supplies Mfgr.	17
Dealers / Wholesalers	33
Boat Services	198





1%

BOAT BUILDING

DLRS/WHOLESALERS

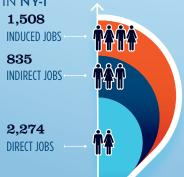
MOTOR/ENG. MFGR. †ACC./SUPPLIES MFGR.

BOAT SERVICES

ESTIMATED JOBS IMPACT OF RECREATIONAL BOATING-RELATED SPENDING IN NY-1

EST. TOTAL JOBS	4,617
FOT TOTAL LABOR INCOME	MILLIONS
EST. TOTAL LABOR INCOME	\$191.7
Est. Direct Income	\$79.5
Est. Indirect Income	\$46.2
Est. Induced Income	\$66.0





RECREATIONAL BOATING INDUSTRY SALES IN NY-1

B + B ** !!	MILLIONS
Boat Building	\$11.6
Motor / Engine Mfgr.	\$0.0
Accessory / Supplies Mfgr.	\$21.2
TOTAL MFGR. SALES	\$32.8
Dealers / Wholesalers	\$131.7
Boat Services	\$274.3
TOTAL RETAIL & SERVICES SALES	\$406.0

BOAT BUILDING

DLRS/WHOLESALERSBOAT SERVICES

MOTOR/ENG. MFGR.ACC./SUPPLIES MFGR.

